

STATE PROFILES

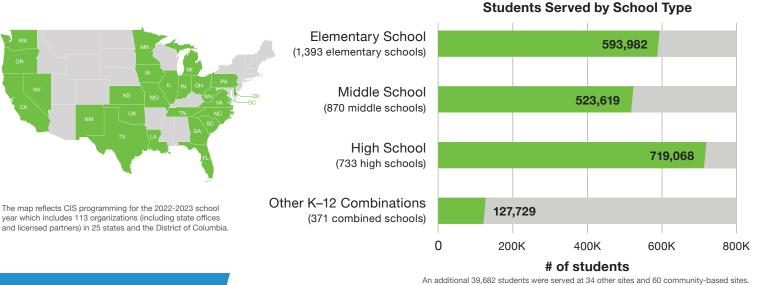
SY 2022-2023



NATIONAL NETWORK



Our Reach



Our Students

2,004,080 total students served

1,805,201 students receiving whole-school supports*

198,879 case-managed students

87% of case-managed students qualified for free or reduced-price lunch (FRPL)

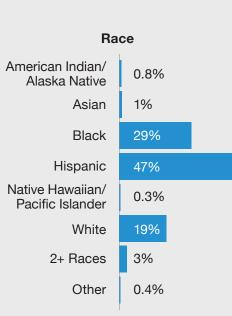
*Students receiving whole-school supports are a subset of the total students served.

Our Results

Case-managed student outcomes









Values may not total to 100% due to rounding.

Values may not total to 100% due to rounding.



academics



were promoted (K–11)



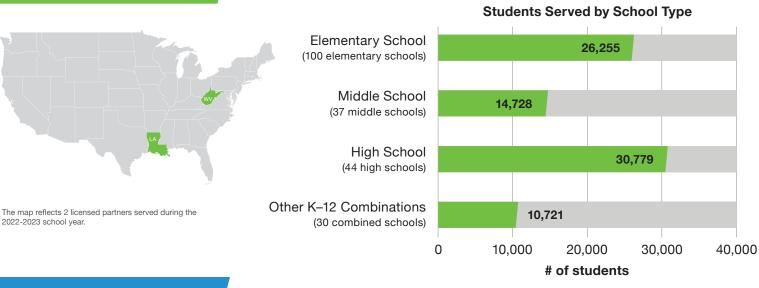
graduated or received GED (grade 12)



LICENSED PARTNERS



Our Reach



Our Students

2022-2023 school year.

82,483 total students served

75,552 students receiving whole-school supports*

6,931 case-managed students

95% of case-managed students qualified for free or reduced-price lunch (FRPL)

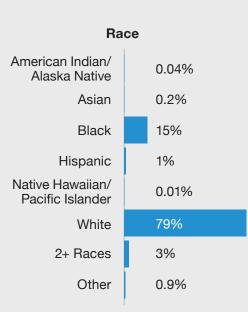
*Students receiving whole-school supports are a subset of the total students served.

Our Results

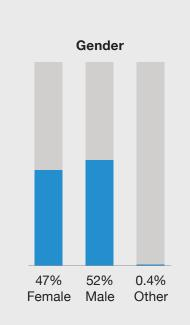
Case-managed student outcomes







Values may not total to 100% due to rounding.



Values may not total to 100% due to rounding.



academics



were promoted (K-11)



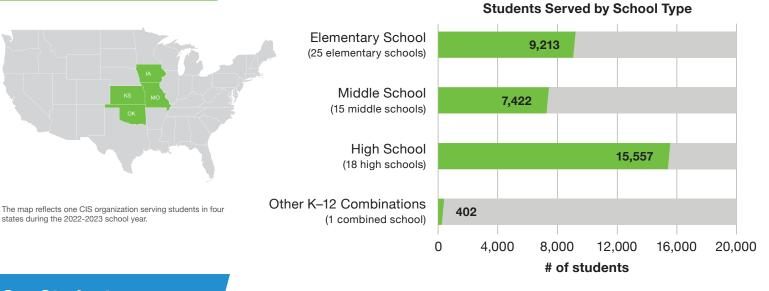
graduated or received GED (grade 12)



CIS OF MID-AMERICA



Our Reach



Our Students

32,594 total students served

29,085 students receiving whole-school supports*

3,509 case-managed students

91% of case-managed students qualified for free or reduced-price lunch (FRPL)

*Students receiving whole-school supports are a subset of the total students served.

Our Results

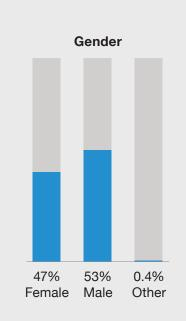
Case-managed student outcomes







Values may not total to 100% due to rounding.



Values may not total to 100% due to rounding.



improved academics



were promoted (K–11)



graduated or received GED (grade 12)



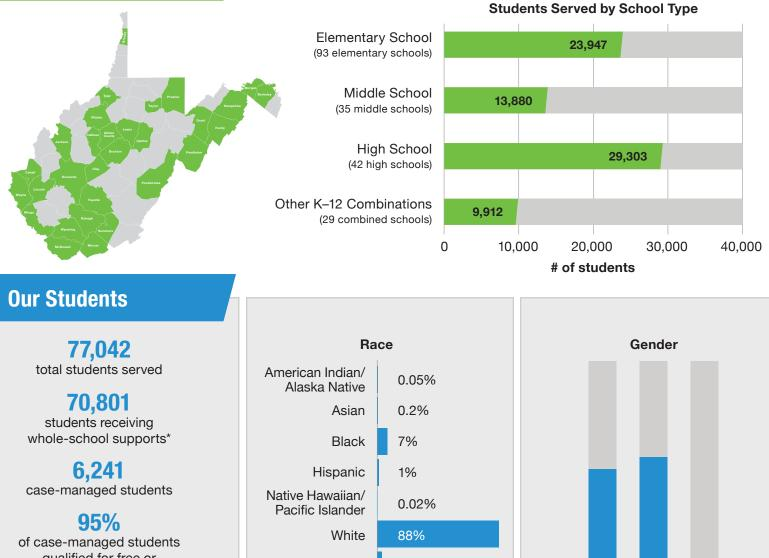
STATE DATA PROFILE SY 2022–2023

CIS OF WEST VIRGINIA



COMMUNITIES IN SCHOOLS LICENSED PARTNER

Our Reach



qualified for free or reduced-price lunch (FRPL)

*Students receiving whole-school supports are a subset of the total students served.

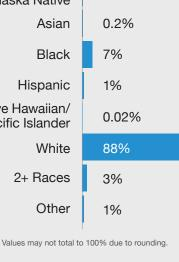
Our Results

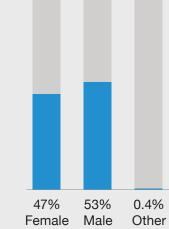
Case-managed student outcomes





behavior





Values may not total to 100% due to rounding.



improved academics



were promoted (K-11)



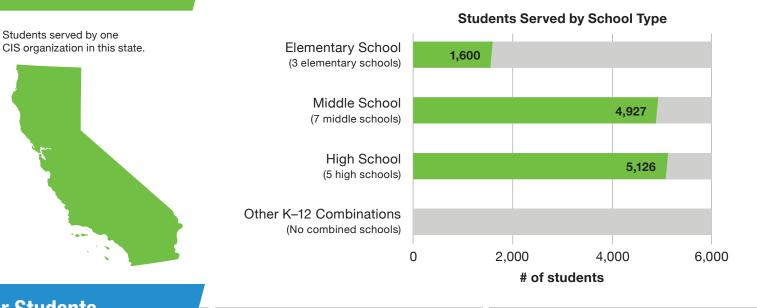
graduated or received GED (grade 12)



CALIFORNIA

Our Reach





Our Students

11,653 total students served

10,487 students receiving whole-school supports*

1.166 case-managed students

96% of case-managed students qualified for free or reduced-price lunch (FRPL)

*Students receiving whole-school supports are a subset of the total students served.

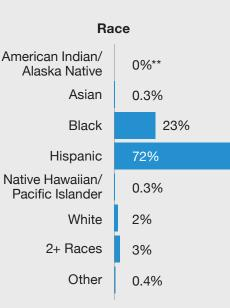
Our Results

Case-managed student outcomes

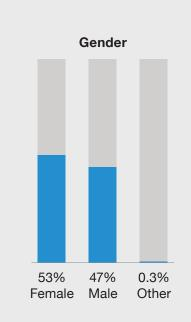




No students with a goal in this area.



Values may not total to 100% due to rounding. **No students reported.



Values may not total to 100% due to rounding.

improved

academics



were promoted (K-11)



graduated or received GED (grade 12)

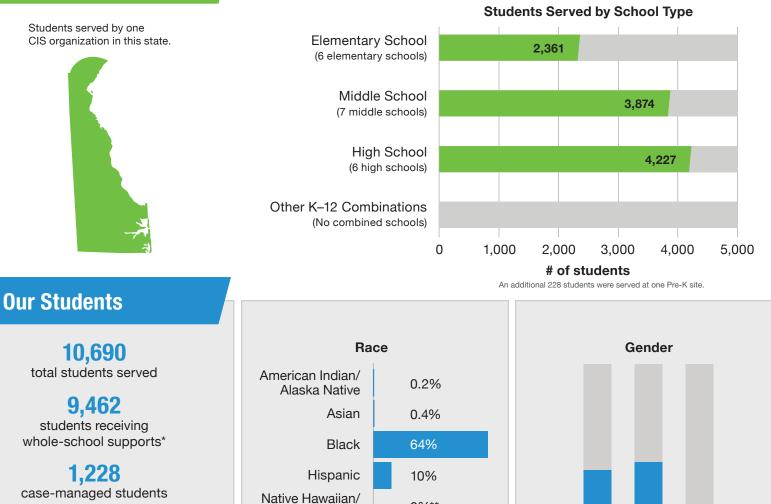




DELAWARE

Our Reach





84% of case-managed students qualified for free or reduced-price lunch (FRPL)

*Students receiving whole-school supports are a subset of the total students served.

Our Results

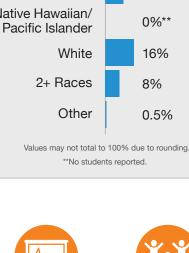
Case-managed student outcomes





improved

academics





were promoted (K-11)



48%

Female

52%

Male

Values may not total to 100% due to rounding.

0.4%

Other

graduated or received GED (grade 12)



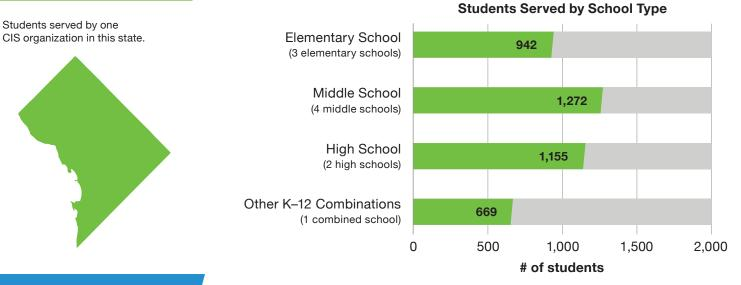


STATE DATA PROFILE SY 2022–2023

DISTRICT OF COLUMBIA



Our Reach



Our Students

4,038 total students served

3,671 students receiving whole-school supports*

367 case-managed students

94% of case-managed students qualified for free or reduced-price lunch (FRPL)

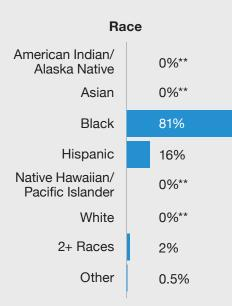
*Students receiving whole-school supports are a subset of the total students served.

Our Results

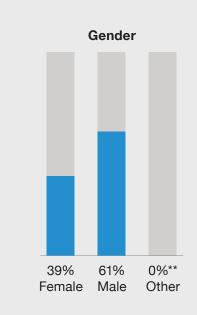
Case-managed student outcomes







Values may not total to 100% due to rounding. **No students reported.



Values may not total to 100% due to rounding. **No students reported.





were promoted (K–11)



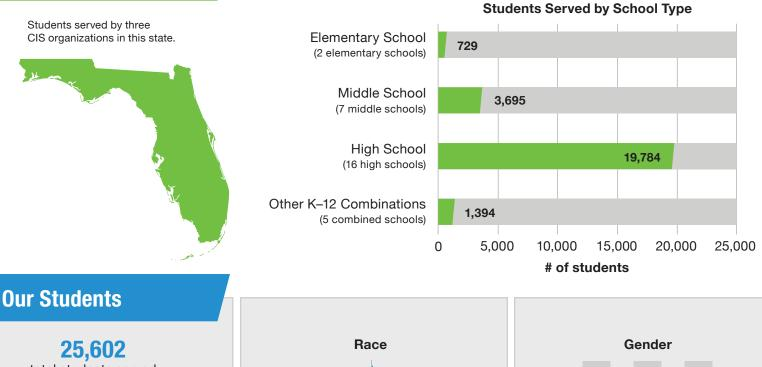
graduated or received GED (grade 12)



FLORIDA



Our Reach



total students served

23,848 students receiving whole-school supports*

1.754 case-managed students

95% of case-managed students qualified for free or reduced-price lunch (FRPL)

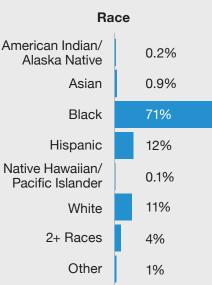
*Students receiving whole-school supports are a subset of the total students served.

Our Results

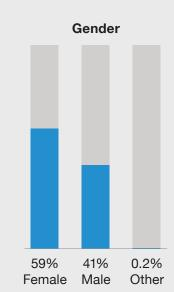
Case-managed student outcomes







Values may not total to 100% due to rounding.



Values may not total to 100% due to rounding.



academics



were promoted (K-11)



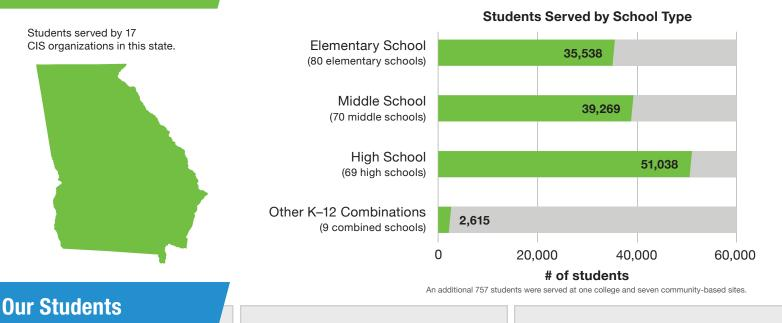
graduated or received GED (grade 12)



GEORGIA



Our Reach



129,217

total students served

121,202 students receiving whole-school supports*

8,015 case-managed students

92% of case-managed students qualified for free or reduced-price lunch (FRPL)

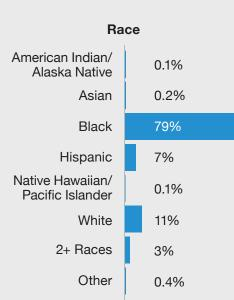
*Students receiving whole-school supports are a subset of the total students served.

Our Results

Case-managed student outcomes







Gender 52% 48% 0.2% Other Female Male

Values may not total to 100% due to rounding.

Values may not total to 100% due to rounding.





were promoted (K-11)



graduated or received GED (grade 12)

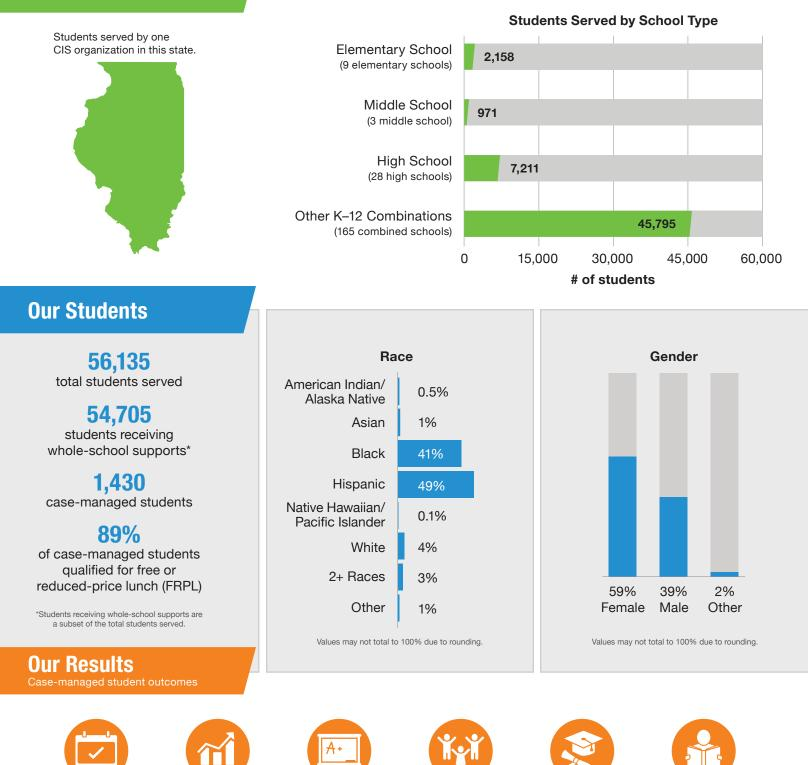


STATE DATA PROFILE SY 2022–2023

ILLINOIS



Our Reach



graduated or

received GED

(grade 12)

staved in

school

© 2024 Communities In Schools, Inc.

improved

attendance

improved

behavior

improved

academics

were promoted

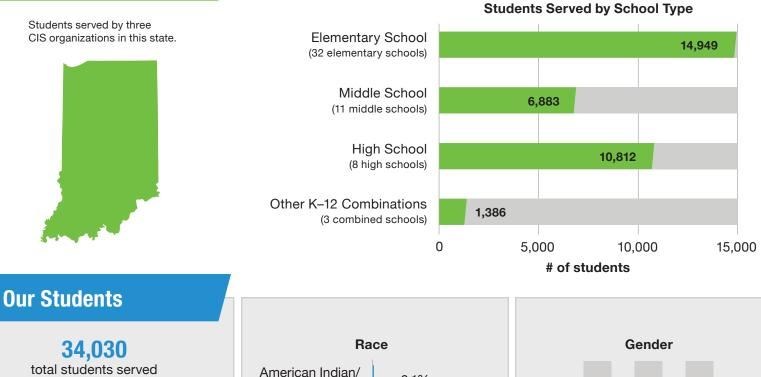
(K–11)

STATE DATA PROFILE SY 2022–2023

INDIANA



Our Reach



31,673 students receiving whole-school supports*

2,357 case-managed students

90% of case-managed students qualified for free or reduced-price lunch (FRPL)

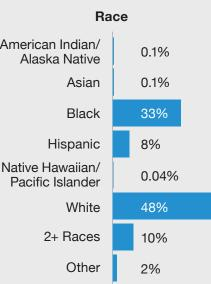
*Students receiving whole-school supports are a subset of the total students served.

Our Results

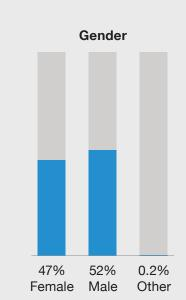
Case-managed student outcomes







Values may not total to 100% due to rounding.



Values may not total to 100% due to rounding.







were promoted (K–11)



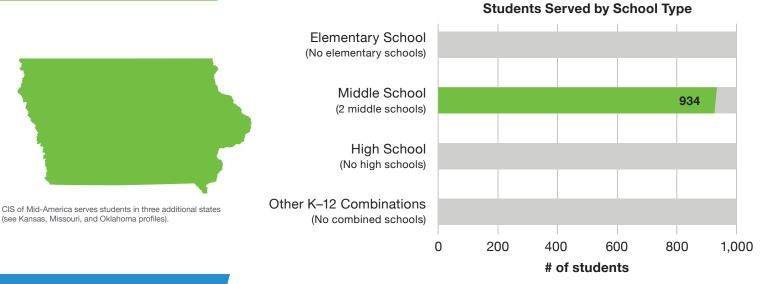
graduated or received GED (grade 12)







Our Reach



Our Students

934 total students served

825 students receiving whole-school supports*

109 case-managed students

99% of case-managed students qualified for free or reduced-price lunch (FRPL)

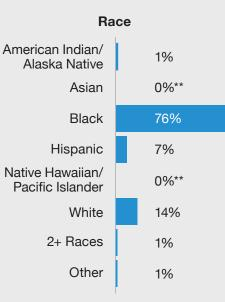
*Students receiving whole-school supports are a subset of the total students served.

Our Results

Case-managed student outcomes







Values may not total to 100% due to rounding. **No students reported.

improved

academics



were promoted (K–11)



40%

Female



Gender

60%

Male

Values may not total to 100% due to rounding.

**No students reported.

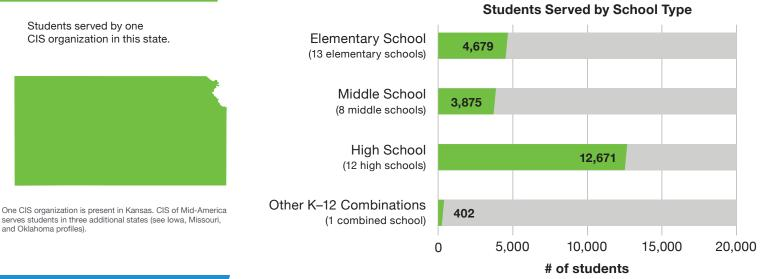
0%**

Other

KANSAS







Our Students

21,627 total students served

19,665 students receiving whole-school supports*

1,962 case-managed students

90% of case-managed students qualified for free or reduced-price lunch (FRPL)

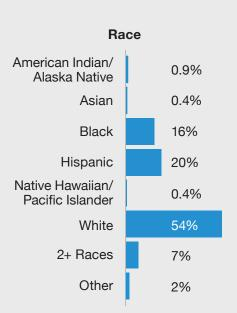
*Students receiving whole-school supports are a subset of the total students served.

Our Results

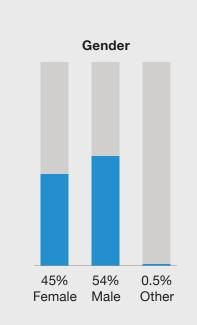
Case-managed student outcomes







Values may not total to 100% due to rounding.



Values may not total to 100% due to rounding.



improved academics



were promoted (K-11)



graduated or received GED (grade 12)

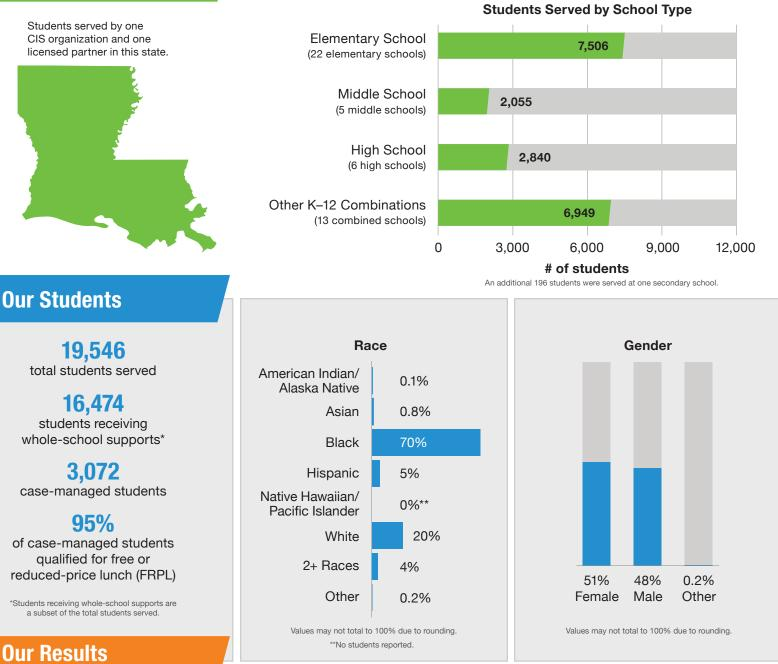


© 2024 Communities In Schools, Inc.

LOUISIANA



Our Reach













were promoted (K–11)



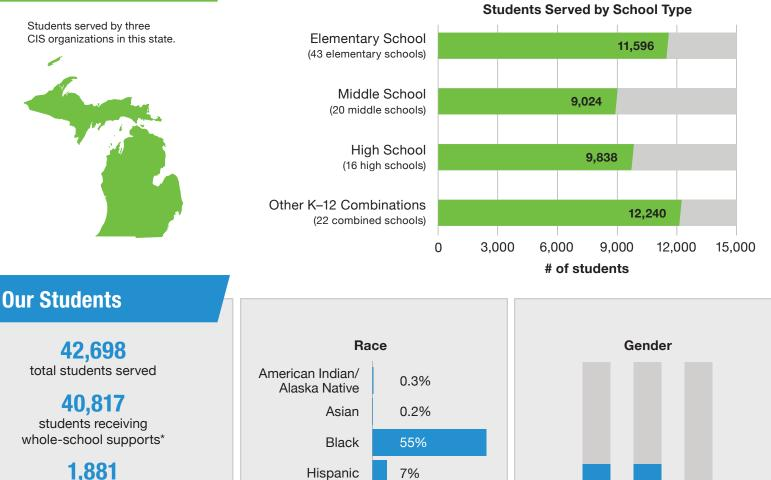
graduated or received GED (grade 12)



MICHIGAN

Our Reach

Communities In Schools®



Native Hawaiian/

Pacific Islander

improved

academics

White

Other

Values may not total to 100% due to rounding.

**No students reported.

2+ Races

case-managed students

94% of case-managed students qualified for free or reduced-price lunch (FRPL)

*Students receiving whole-school supports are a subset of the total students served.

Our Results

Case-managed student outcomes





behavior



0%**

8%

5%

24%

were promoted (K-11)



50%

Female

50%

Male

Values may not total to 100% due to rounding.

0.4%

Other

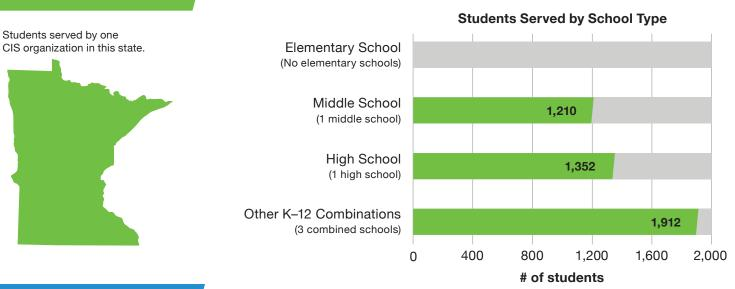
graduated or received GED (grade 12)



MINNESOTA

Our Reach





Our Students

4,474 total students served

4,245 students receiving whole-school supports*

229 case-managed students

94% of case-managed students qualified for free or reduced-price lunch (FRPL)

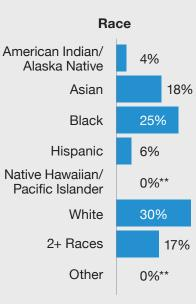
*Students receiving whole-school supports are a subset of the total students served.

Our Results

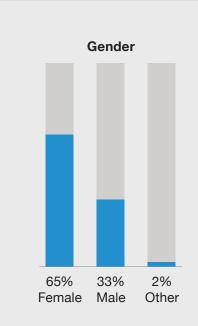
Case-managed student outcomes







Values may not total to 100% due to rounding. **No students reported.



Values may not total to 100% due to rounding.

A•______ 94%

94% improved academics



were promoted (K–11)



100% graduated or received GED (grade 12)



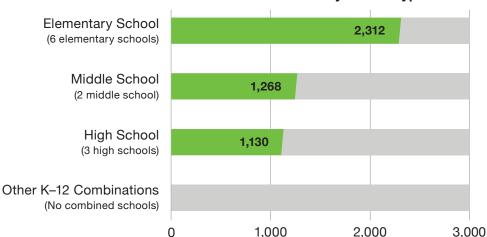




Our Reach



CIS of Mid-America serves students in three additional states (see Iowa, Kansas, and Oklahoma profiles).



of students

Our Students

4,710 total students served

4,027 students receiving whole-school supports*

683 case-managed students

89% of case-managed students qualified for free or reduced-price lunch (FRPL)

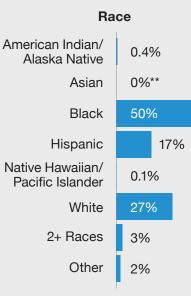
*Students receiving whole-school supports are a subset of the total students served.

Our Results

Case-managed student outcomes







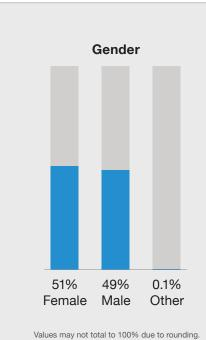
Values may not total to 100% due to rounding. **No students reported.

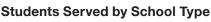
were promoted

(K-11)

improved

academics





graduated or received GED (grade 12)



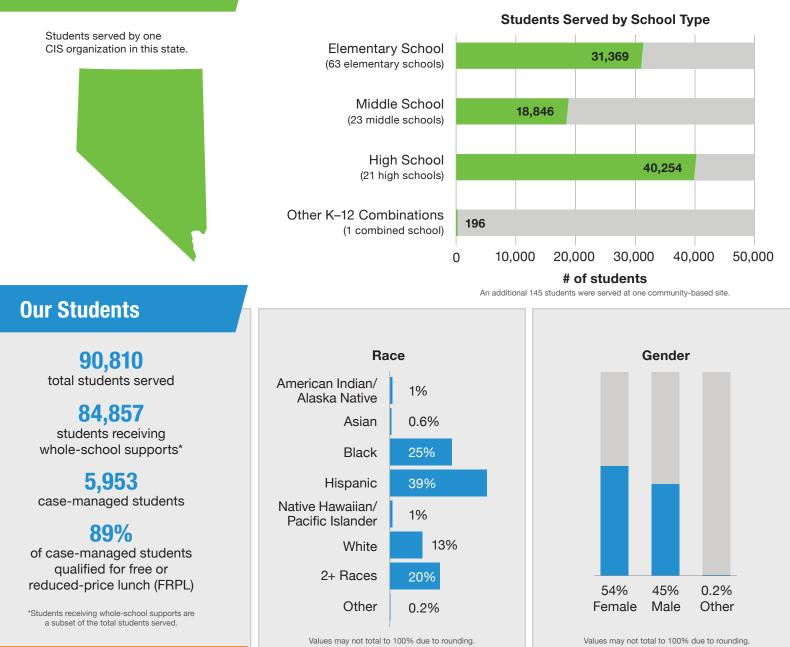
© 2024 Communities In Schools, Inc.

STATE DATA PROFILE SY 2022–2023

NEVADA



Our Reach



Our Results









improved academics



were promoted (K-11)



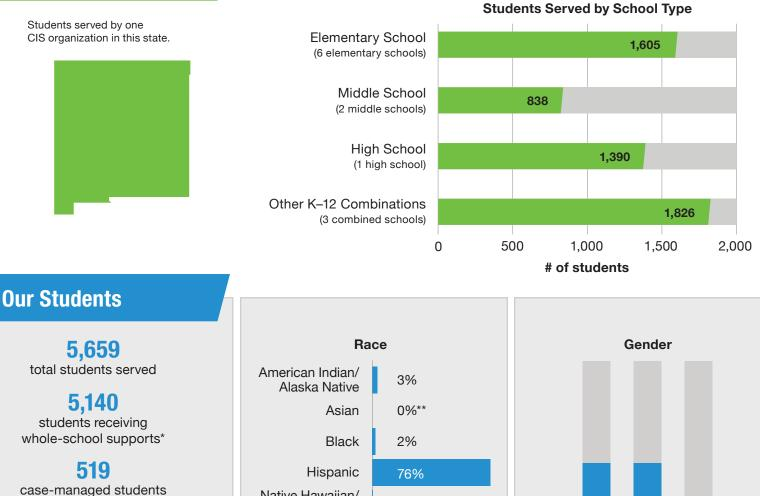
graduated or received GED (grade 12)



NEW MEXICO

Our Reach





98% of case-managed students qualified for free or reduced-price lunch (FRPL)

*Students receiving whole-school supports are a subset of the total students served.

Our Results

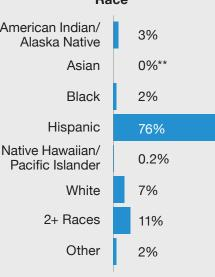
Case-managed student outcomes





improved behavior **Fewer than 10 students

with a goal in this area.



Values may not total to 100% due to rounding. **No students reported.

were promoted

(K-11)

improved

academics



50%

Female

50%

Male

Values may not total to 100% due to rounding.

0.4%

Other

graduated or received GED (grade 12)

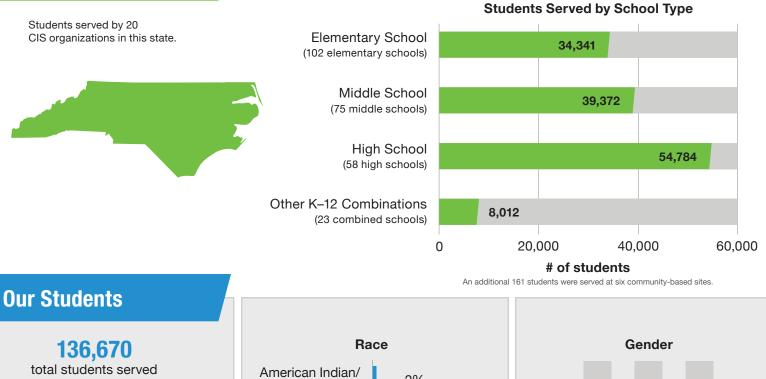




NORTH CAROLINA



Our Reach



124,357 students receiving whole-school supports*

12,313 case-managed students

97% of case-managed students qualified for free or reduced-price lunch (FRPL)

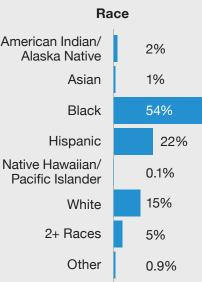
*Students receiving whole-school supports are a subset of the total students served.

Our Results

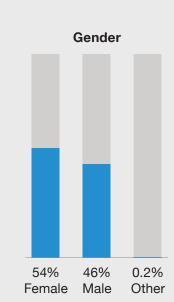
Case-managed student outcomes







Values may not total to 100% due to rounding.



Values may not total to 100% due to rounding.



academics



were promoted (K–11)



graduated or received GED (grade 12)

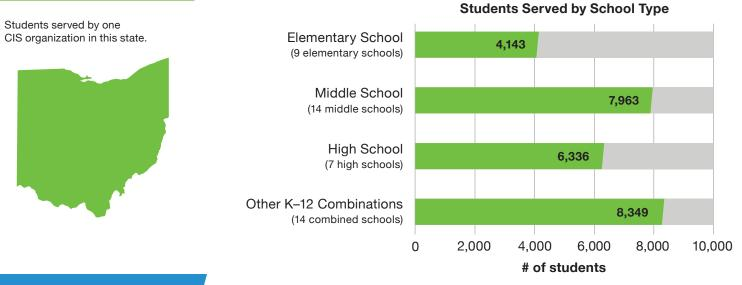


STATE DATA PROFILE SY 2022–2023





Our Reach



Our Students

26,791 total students served

24,847 students receiving whole-school supports*

1,944 case-managed students

87% of case-managed students qualified for free or reduced-price lunch (FRPL)

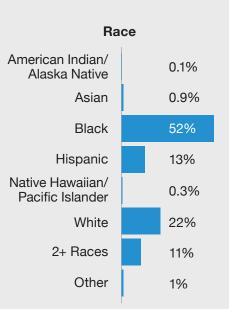
*Students receiving whole-school supports are a subset of the total students served.

Our Results

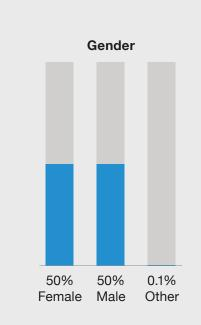
Case-managed student outcomes







Values may not total to 100% due to rounding.



Values may not total to 100% due to rounding.



improved academics



were promoted (K-11)



graduated or received GED (grade 12)



OKLAHOMA

Our Reach



Elementary School 2,222 (6 elementary schools) Middle School 1,345 (3 middle schools) High School 1,756 (3 high schools) Other K-12 Combinations (No combined schools) 1,000 2,000 3,000 0 # of students

Students Served by School Type

Our Students

5,323 total students served

CIS of Mid-America serves students in three additional states (see Iowa, Kansas, and Missouri profiles).

4.568 students receiving whole-school supports*

755 case-managed students

96% of case-managed students qualified for free or reduced-price lunch (FRPL)

*Students receiving whole-school supports are a subset of the total students served.

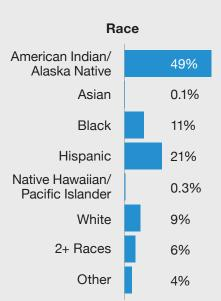
Our Results

Case-managed student outcomes

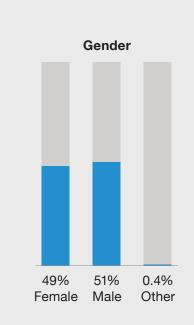




behavior



Values may not total to 100% due to rounding.



Values may not total to 100% due to rounding.



improved academics



were promoted (K-11)



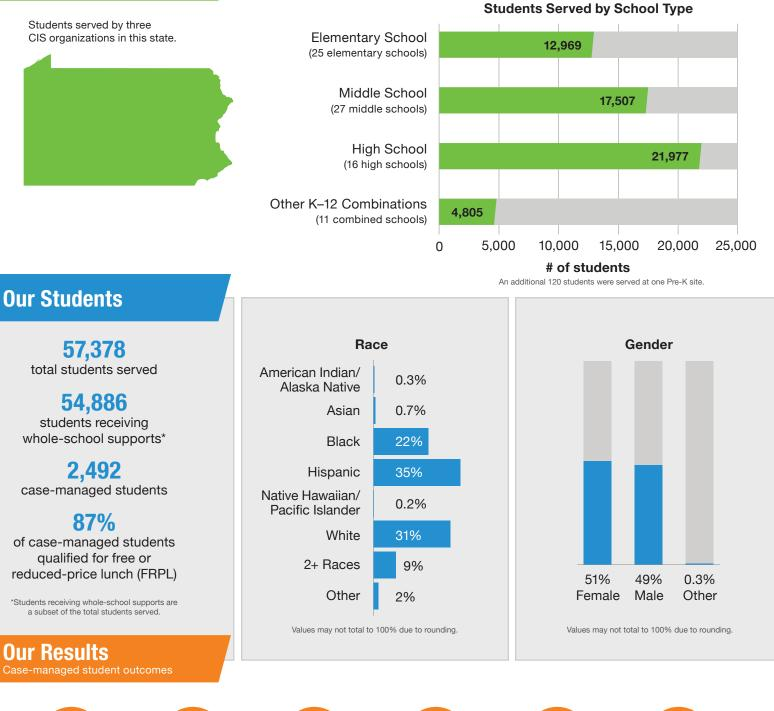
graduated or received GED (grade 12)



PENNSYLVANIA

Our Reach

Communities In Schools®







improved academics



were promoted (K-11)



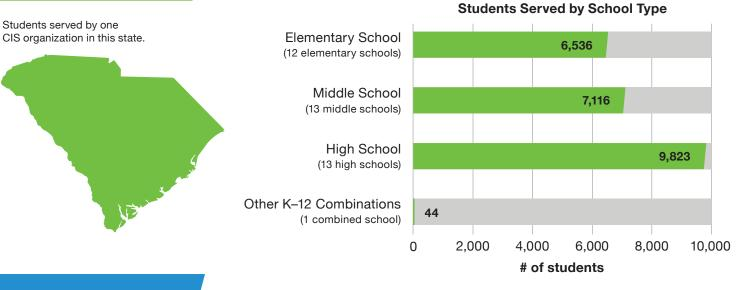
graduated or received GED (grade 12)



SOUTH CAROLINA



Our Reach



Our Students

23,519 total students served

21,248 students receiving whole-school supports*

2,271 case-managed students

93% of case-managed students qualified for free or reduced-price lunch (FRPL)

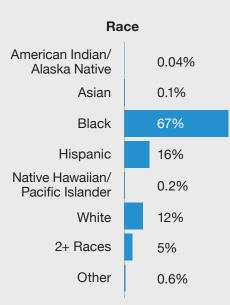
*Students receiving whole-school supports are a subset of the total students served.

Our Results

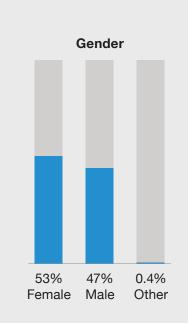
Case-managed student outcomes







Values may not total to 100% due to rounding.



Values may not total to 100% due to rounding.



improved academics



were promoted (K–11)



graduated or received GED (grade 12)



TENNESSEE

Our Reach

Communities In Schools®

Students Served by School Type Students served by two CIS organizations in this state and one CIS organization in **Elementary School** 6,035 the state of Virginia. (15 elementary schools) Middle School 2,364 (6 middle schools) High School 8,873 (18 high schools) Other K-12 Combinations CIS of Appalachian Highlands serves students in both 3,279 Tennessee and Virginia. (8 combined schools) 3,000 6,000 9,000 0 12,000 # of students

Our Students

20,551 total students served

18,906 students receiving whole-school supports*

1,645 case-managed students

96% of case-managed students qualified for free or reduced-price lunch (FRPL)

*Students receiving whole-school supports are a subset of the total students served.

Our Results

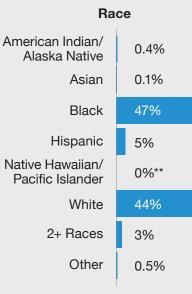
Case-managed student outcomes



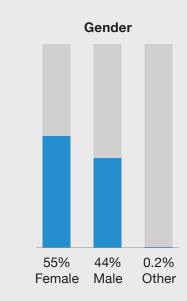


improved behavior **Fewer than 10 students

with a goal in this area.



Values may not total to 100% due to rounding. **No students reported.



Values may not total to 100% due to rounding.

**

improved academics **Fewer than 10 students with a goal in this area.



were promoted (K-11)



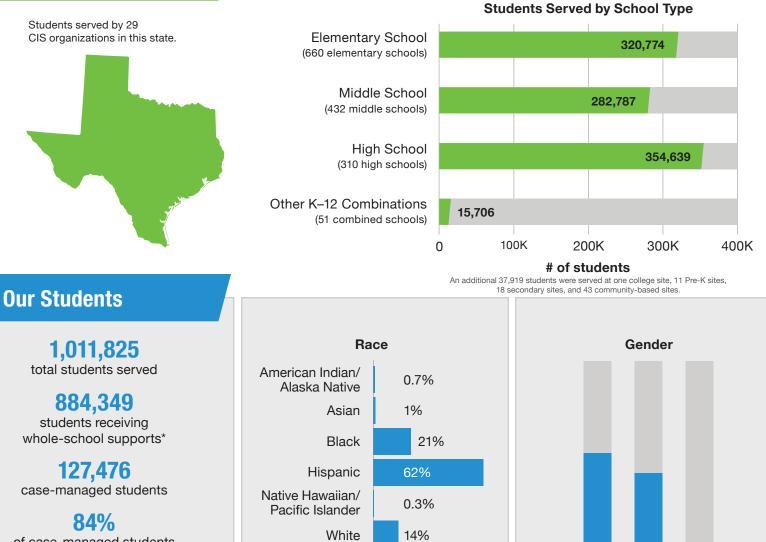
graduated or received GED (grade 12)







Our Reach



of case-managed students qualified for free or reduced-price lunch (FRPL)

*Students receiving whole-school supports are a subset of the total students served.

Our Results

Case-managed student outcomes







2+ Races

Other

Values may not total to 100% due to rounding.

**No students reported.



<0.01%

0%**

were promoted (K-11)



55%

Female

45%

Male

Values may not total to 100% due to rounding.

**No students reported.

0%**

Other

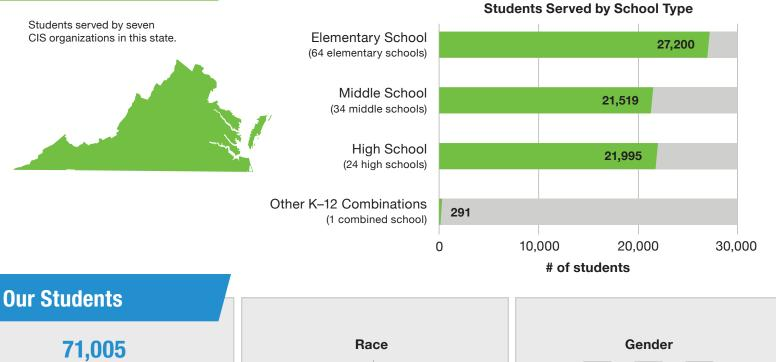
graduated or received GED (grade 12)



VIRGINIA



Our Reach



total students served

64,765 students receiving whole-school supports*

6,240 case-managed students

93% of case-managed students qualified for free or reduced-price lunch (FRPL)

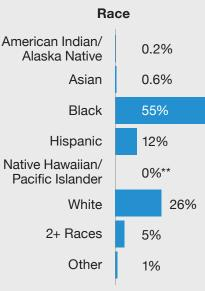
*Students receiving whole-school supports are a subset of the total students served.

Our Results

Case-managed student outcomes



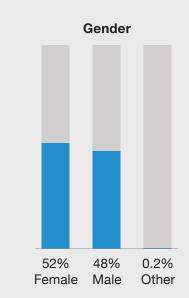




Values may not total to 100% due to rounding. **No students reported.

improved

academics



Values may not total to 100% due to rounding.

were promoted

(K-11)



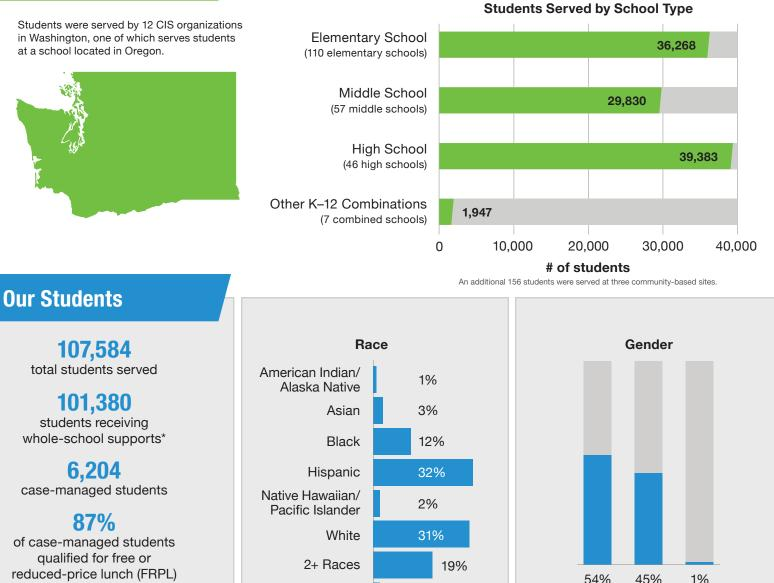
graduated or received GED (grade 12)



WASHINGTON



Communities In Schools®



*Students receiving whole-school supports are a subset of the total students served.

Our Results

Case-managed student outcomes

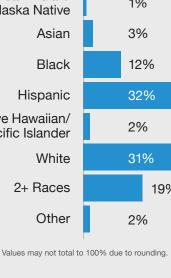




behavior

improved

academics



were promoted

(K–11)



Female

Male

Values may not total to 100% due to rounding.

Other

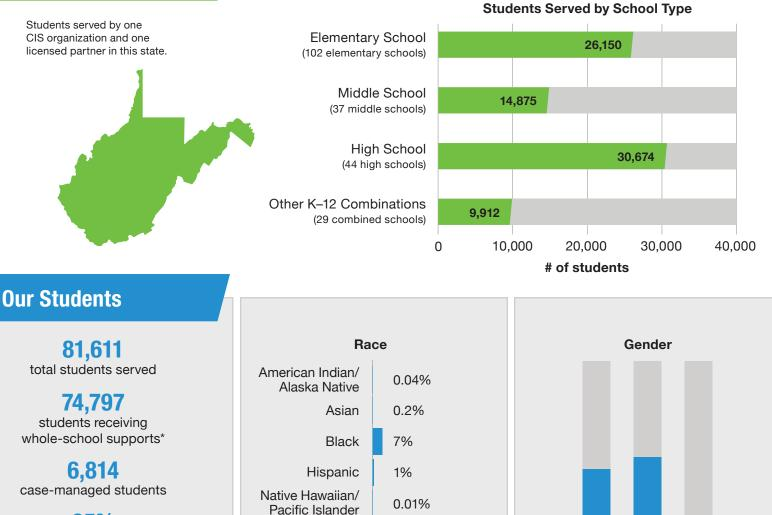
graduated or received GED (grade 12)



WEST VIRGINIA

Our Reach





95% of case-managed students qualified for free or reduced-price lunch (FRPL)

*Students receiving whole-school supports are a subset of the total students served.

Our Results

Case-managed student outcomes





White 88% 2+ Races 3% Other 1% Values may not total to 100% due to rounding.



improved academics



were promoted (K-11)



47%

Female

53%

Male

Values may not total to 100% due to rounding.

0.4%

Other

graduated or received GED (grade 12)





2345 Crystal Drive, Suite 700 Arlington, VA 22202 | CommunitiesInSchools.org © 2024 Communities In Schools, Inc.